

 $\times \times \times$ 



**#1** DIGITAL IMPLANT COMPANY

# Philosophy

TRI® Dental Implants is an innovative provider of digital implant solutions from Switzerland. Join our unique approach in implant dentistry!





#### **SWISS QUALITY**

High-Quality Products from more than 25 years of World Class Production



#### THINK DIGITAL

TRI+ Digital Solutions for simple, fast and cost-efficient digital workflows

Sec. Con

#### SIMPLICITY

A unique handling experience driven by an intelligent portfolio with 50% less components

I)



## PERFORMANCE

4 Gold Standards for maximum performance in your daily clinic

# Success factors of the TRI<sup>®</sup> Dental Implant System.

#### **TRI®** Performance Concept


(Pag. 5-11)

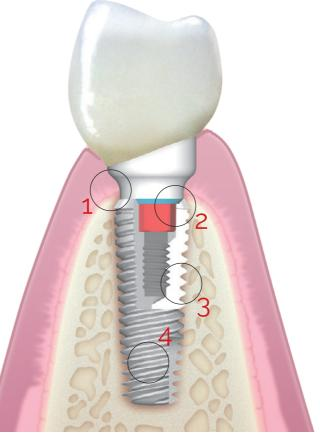
The TRI® Performance Concept integrates 4 Gold Standards, in order to make the life of the practitioner as simple and yet high performing as possible to achieve natural esthetic results in daily practice.



TRI<sup>®</sup> Performance Concept 4 gold standards in one concept.

The TRI® Dental Implant System integrates four essential technology features. Each feature aims to provide maximum performance and lasting quality for the treatment of the dentist. We combine these elements in the TRI® Performance Concept.







#### Implant Lines (Pag. 14)

The TRI® Performance Concept is incorporated in the Bone Level (TRI®-Narrow, TRI<sup>®</sup>-Vent) and Tissue Level (TRI<sup>®</sup>-Octa) implant lines and ensures optimal esthetic results both in the anterior and posterior area.

#### Packaging

(Pag. 11)

The revolutionary touchless delivery concept TRI® Pod allows to pick-up the implant directly with the surgical hand-piece in one single step. Whilst guaranteeing the highest purity of the TRI® SBA surface. A true design innovation which will take your surgical performance to a new level.





TRI®+ Digital Solutions guarantees a universal implant open interface to leading technology partners in digital dentistry. TRI®+ Digital Solutions allows a wide range of indications via 3D Planning. Guided Surgery, CAD Abutments. CAD/CAM screw-retained and cement-retained restorations or modern treatments such as All-on-TRI® procedures

#### Soft Tissue Concept (Pag. 6-7)

- + Integrative platform-switch concept to preserve the crestal bone
- + Consistent soft tissue management within all prosthetic components
- + Homogeneous transition between implant and abutment to avoid «dirt pockets»



#### Friction (Pag. 8)

- + Secure abutment stability through a dense tapered press fit
- + Elimination of micro-movements between implant and abutment
- + Internal hex for guided abutment positioning



#### Boneadapt (Pag. 9)

- + High primary stability through a tapered implant body with self-cutting thread
- + Bio-mechanical bone-adaption with maximum bone-to-implant contact
- + Optimized conservation of the cortical bone through macro-thread design



#### SBA\* Surface (Pag. 10-11)

- + Fast and reliable osseointegration
- + Industry gold standard for secure osseointegration for more than 20 years
- + World's most scientifically proven surface technology.

\*SBA: Sand-Blasted, large-grit, double Acid-etched



# TRI<sup>®</sup> Soft Tissue Concept For long-term esthetic results.







Healing Collar

#### **Impression Transfer** & Scanbody

Abutment

The soft-tissue interface of the TRI<sup>®</sup> Dental Implant System is unique and innovative at the same time. The continuous platform switch allows for a consistent and tight soft tissue seal around the implant abutment connection. All prosthetic components integrate a consistent emergence profile - covering all components, from impression post and healing cap to the final abutment.

# TRI<sup>®</sup> Prosthetic Line One connection fits all.

Maximum prosthetic flexibility with ONLY one connection

With only one prothetic connection per implant line TRI<sup>®</sup> reduces the number of components to a minimum, optimizing the handling and storage requirements in the daily practice. Choose your optimal abutment with the TRI® Soft Tissue Concept, to achieve high-end esthetic results.

#### **Highlights Products**





#### All-on-TRI® Abutment

The "All-on-TRI" Abutment allows for efficient and predictable treatment of fully edentulous patients with limited available bone.

#### **Product Range**



#### Consistent **Emergence Profile.**

The soft tissue interface is smooth and leaves no dirt pockets" despite its broad platform switching concept. As a result, the soft tissue protects and seals the critical implant-abutment interface.



abutments



Temporary

abutments

**Closed** and

Open tray

Transfers



Straight abutments











#### **TRI®-Base**

The newly patented TRI®-Base is the first Ti-Base that can be customized in length and angulation, both physically by the technician and digitally in the respective CAD Software.



Analed abutments





## TRI<sup>®</sup> Friction For a secure connection.




#### Probably the strongest connection in the world.

TRI® FRICTION is a technologically unique prosthetic connection and an integral element of the TRI® Performance Concept. A production tolerance of 0.006 mm guarantees the perfect and highly precise fit of the prosthetic components with long-term stability.

#### Advantages of TRI® FRICTION:

- + Press fit for maximal abutment stability
- + Avoid micro movements between implant and abutment
- + No screw loosening through rotational stability
- + Improved handling through retention of the abutment even without screw



Internal conical 45 degree connection to eliminate the micro-gap.

Frictional internal hexagon connection for maximum rotational and axial stability.

# TRI<sup>®</sup> BoneAdapt For immediate stability.

PLATFORM SWITCH NECK DESIGN to shift the biological width horizontally and stabilize the crestal bone

> **Crestal thread design** with square thread pattern to protect the cortical bone

Body thread design (60 degrees) to enhance bone surface area in the spongiosa for optimal bone-to-implant contact

+ Apical thread design (45 degrees) with increased sharpness for immediate primary stability

+ Round Apex to protect the Schneiderian Membrane



Three independent threads start 120° apart and spiral around the implant body and end on the crestal vertical groove. Triple threads provide a lead of 1.8 mm per rotation as an average.



# TRI<sup>®</sup> SBA Surface For predictable osseointegration.

## TRI<sup>®</sup> Pod Handling. Reinvented.

The TRI® SBA (sandblasted, large grit, acid-etched) surface is one of the industry gold standards for more than 20 years. It is created by blasting the implant surface under pressure with corundum particles. In the final step the surface is acid-etched twice in order to attain a medium roughness.

#### Machined implant neck

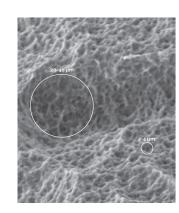
The bone level implants feature a 0,5 mm machined neck in the crestal area.



#### Gingiva coloured implant collar

The tissue level implant features a 1.8mm machined implant collar for optimal esthetic results in the posterior area.

Bone-Level





#### Surface structure

A macrostructure of 20-40 µm and a micro structure of 2-4 µm as an ideal basis for excellent osseointegration. This structure has been proven by numerous clinical studies for this surface type.











**STRI** 



Step 1 Open Lid

Step 2 Rotate To Remove implant





**3 Options for Implant Insertion** 



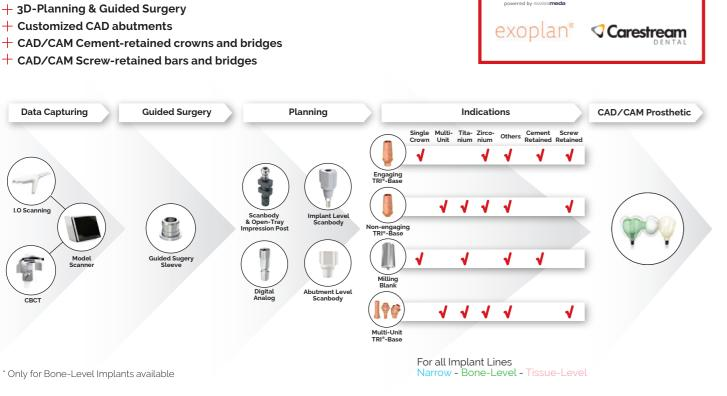
Step 3 Remove Cover Screw

The implant packaging by TRI® integrates the latest engineering knowhow and innovation. Its revolutionary touchless delivery concept allows to pick-up the implant directly with the surgical hand-piece in one single step. Whilst guaranteeing the highest purity of the TRI® SBA surface. A true design innovation which will take your surgical performance to a new level. Touch it, and vou will love it!

# **TRI-**:- Digital Digital workflow.

TRI Dental Implants sets new standards with TRI+ Digital as a universal implant interface to leading technology partners in digital dentistry. Linked with a lean dental implant system, TRI+ Digital offers treatment options from simple to complex without limits:

- + 3D-Planning & Guided Surgery
- + Customized CAD abutments
- + CAD/CAM Cement-retained crowns and bridges
- + CAD/CAM Screw-retained bars and bridges



**Digital Treatment Options** 

1.1

40000

0.1.1



Pre-op planning **Guided surgery** 



Customized

CAD/CAM

abutments

CAD/CAM screw retained bars and bridges



CAD/CAM cement retained bars and bridges



**TRI® Solutions Partners** 

PLANMECA

SICAT

Dentusty Simon Comman

exocad

dental wings

One-visit dentistr

CEREC'

materialise

sm<sup>o</sup>p

All-on-TRI® restorations

# INTEGRATED APPS FOR YOUR DIGITAL WORKFLOW



Designed specifically to streamline your digital workflow, these digital applications offer fast, precise, and profitable clinical workflows. With these complimentary add-on digital applications at your fingertips, you'll have access to the matrix<sup>®</sup> digital universe, without the need of any abutment and no extra costs. For more information visit www.tri.swiss





ACADEM'

LMS

1

LAB MILLING

# TRI<sup>®</sup> Implant Portfolio One kit for all implant lines.

The TRI® Performance Line consists of 3 implant lines. All implant lines can be placed with one lean surgical kit. Simply perfect!

**TRI®-Narrow** 

Ideal with limited horizontal bone.

Ø 3.2 mm

3.3 mm



**TRI®-Octa** 

The Tissue-Level Implant for esthetic results in the posterior region.

Ø 4.8 mm

4.1 mm

4.7 mm

3.75 mm

# TRI<sup>®</sup> Solutions Immediacy.

### IMMEDIATE STABILITY. STRONG AS A ROCK.

#### **Diameters & Lengths**

4.1 mm

4.7 mm

**TRI®-Vent** 

The Bone-Level Implant

for all indications.

Ø 3.5 mm

3.75 mm

	Ø 3.3 mm	Ø 3.75 mm	Ø 4.1 mm	Ø 4.7 mm
L 6.5 mm			00	00
L 8 mm		00	00	00
L 10 mm	0	00	00	00
L 11.5 mm	(L 11 mm)	00	00	00
L 13 mm	0	00	00	00
L 16 mm	0	0	0	0

With the innovative TRI® BoneAdapt Technology, TRI® provides a smart and aggressive implant design that outperforms existing industry standards in terms of Primary Stability'. The benefit for clinicians and patients is a state-of-the-art treatment option at the day of surgery such as ALL-ON-TRI®, resulting in immediate satisfaction for a higher quality of life. Learn more about our TRI® Solutions on tri.swiss/solutions.



Based on in vitro bench testing in collaboration with University Center for Dental Medicine, Basel.







TRI Dental Implants Int. AG Switzerland Infoline Europe: 00800 3313 3313 Infoline USA: (636) 486-7334 www.tri.swiss

TRI® Dental Implants, the TRI® Dental Implants logotype and all other trademarks used in this document are, if nothing else is stated or is evident from the context in a certain case, trademarks of the TRI Dental Implants Int. AG. TRI® Performance Line Systemoverview EN 2023-11



